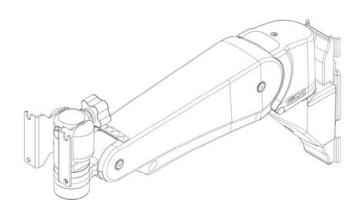
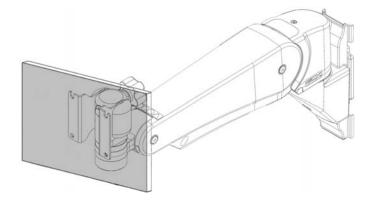
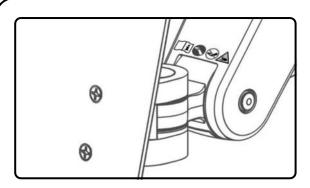


VHM-P Variable Height Arm with Fixed Front-End Operation Guide





Safety Labels Locations (VHM-P Series Arms)

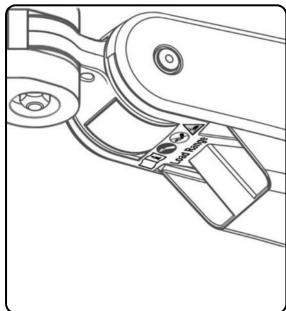




Refer to Installation Guide for additional information.



Remove the Device only when the Arm is at the highest position.



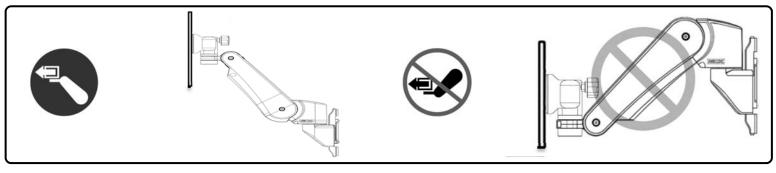


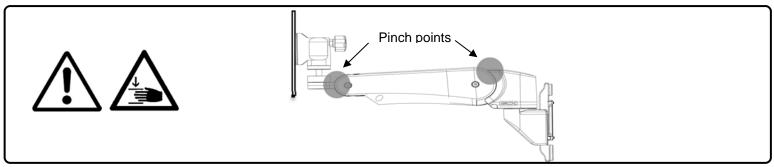
Do not remove device when arm is in a lowered position.

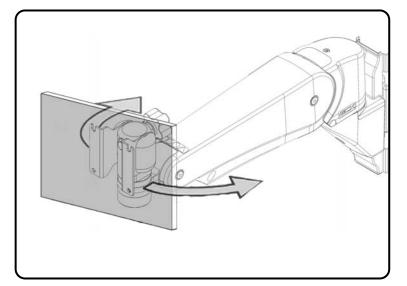


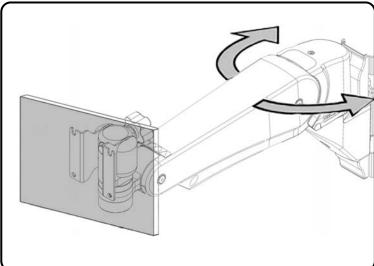
Potential pinch points that may cause personal injury

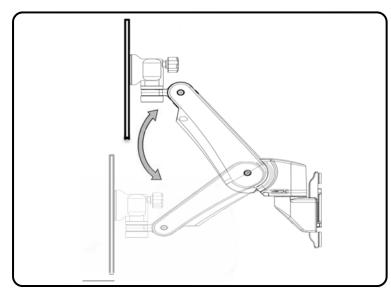
Counter Balance Load Range: 25 – 45 lbs / 11.3 – 20.4 Kg or 15 -30 lbs / 6.8 – 13.6 Kg











Routine Maintenance

Periodically inspect all fasteners associated with the mounting assembly. Tighten or Adjust as necessary for optimal operation and safety.

Cleaning the Mounting Assembly

The mounting assembly may be cleaned with most mild, non-abrasive solutions commonly used in the hospital environment (e.g. diluted bleach, ammonia, or alcohol solutions).

The surface finish will be permanently damaged by strong chemicals and solvents such as acetone or trichloroethylene.

Steel wool or other abrasive material should never be used.

Damaged caused by the use of unapproved substances or processes will not be warranted. We recommend testing of any cleaning solution on a small area of the mounting assembly that is not visible to verify compatibility.

Never submerge or allow liquids to enter the mounting assembly. Wipe any cleaning agents off the mounting assembly immediately using a water-dampened cloth. Dry the assembly thoroughly after cleaning.

CAUTION: GCX makes no claims regarding the efficacy of the listed chemicals or processes as a means for controlling infection. Consult your hospital's infection control officer or epidemiologist. To clean or sterilize mounted devices or accessory equipment, refer to the specific instructions delivered with those products.